


and the local design of th



FIELDSTONE

Our Fieldstone products are among our most popular. They come in a variety of color ranges that make the natural look of fieldstone so vibrant, transparent, and versatile—it pairs well with almost anything.

In addition to the color variance, we also offer this product in several sizes and styles. This enables us to match the vision of the customer, and make the stone look very clean and elegant or rustic and effortless.



Smokey Mountain Sawed Thin Ledge™ 3" & under sawed ledge, random lengths



Creekstone Ledgestone™ 3" & under sawed ledge, random lengths



Smokey Mountain Ashlar Blend™ Blend of thin ledge, medium ledge, & ashlar



6"-10" irregular shapes



Smokey Mountain Ledge Blend™ Blend of thin ledge and medium ledge



Smokey Mountain Ashlar™ 6"-12" roughly broken squares & rectangles



Smokey Mountain Splitface™ Mixed sizes, random lengths- available in thin and medium ledge, ashlar, & a blend



Smokey Mountain Thin Ledge™ 3" & under, random lengths



RAVEN CLIFF

Raven Cliff is a very popular product we're proud to offer. This type of stone is unique in every way— color range, texture, and overall look.


It comes in different gray and brown tones that are consistently deep and rich in color.



Raven Cliff Ashlar™ 6"-12" roughly broken squares & rectangles



Raven Cliff Medium Ledge™ 4"-6" roughly broken, random lengths



Raven Cliff Blend™ Random sizes of thin ledge, medium ledge, mosaic, & ashlar



3" & under sawed ledge, random lengths



Raven Cliff Mosaic™ 6"-10" rough irregular shapes



Raven Cliff Thin Ledge™ 3" & under ledge, random lengths





FLAGSTONE

Our Flagstone product is unparalleled in color, quality, and style. There are many colors, patterns, and styles that can be made from it, and it's easy for our company to produce and match Flagstone because we quarry a wide variety of it.

Cumberland Ashlar Brown™ 6"-12" roughly broken squares & rectangles



Cumberland Rubble Blend[™] Mixed sizes, random lengths



Cumberland Tumbled Cobblestone Gray



Cumberland Tumbled Cobblestones Brown




Cumberland Mosaic Brown™ Irregular shapes



Cumberland Mosaic Gray™ Irregular shapes



Cumberland Rubble Brown[™] Mixed sizes, random lengths



Cumberland Tumbled Thin Ledge Brown



Cumberland Rubble Gray™ Mixed sizes, random lengths



Cumberland Tumbled Thin Ledge Gray



LIMESTONE

Limestone is a unique stone that comes in a variety of warm, neutral color tones, allowing it to easily match and complement its surroundings. Limestone is also very durable, which has made it a go-to stone product for many large and beautiful architectural designs.






Franklin Ashlar™



Franklin Ledge Blend™ Blend of thin ledge & medium ledgeavailable together or separate





Texas Gold Mixed sizes



Belimeade Ashlar™ 6"-12" roughly broken squares & rectangles



Cedar Crest Splitface Also available in medium ledge, thin ledge, and ashlar



Franklin Sawed Thin Ledge™ 3" & under sawed ledge, random lengths



Cascade Blend™ Random sizes, random lengths—also available in thin ledge, medium ledge, ashlar, and mosaic




Brentwood Ashlar™ 6"-12" roughly broken squares & rectangles



GRANITE

This product is used in many different applications because of its durability and color range. Granite is typically very consistent in color and variance. It is often gray, sometimes with warm, tan/brown variances as well.



Granite Blend



Granite Ashlar 6"-12", roughly broken squares & rectangles



Granite Blend Blend of thin ledge, medium ledge, & ashlar



Granite Medium Ledge 4"-6", random lengths



Water's Edge Brown[™] Tumbled, random shapes & sizes



Midnight Sky Thin Ledge™ 3" & under sawed ledge, random lengths



Black Diamond Thin Ledge™ 3" & under sawed ledge, random lengths



Water's Edge Gray[™] Tumbled, random shapes & sizes




Midnight Sky Medium Ledge[™] 4"-6" sawed ledge random lengths



Black Diamond Blend[™] Blend of 3" & under & 4"-6" sawed ledge, random lengths

SPECIALTY Stone

Our specialty stone is particularly unique in color, meaning there are few who can match it. Fortunately, we specialize in producing and processing specialty stone.



River Rounds Montana™ 4"-10" in diameter




Black Mamba™ Mixed sizes, random lengths



BLENDS

Our blends set us apart from our competitors. Each blend is specific to a job we've done in the past that was popular enough to become a regular offering. Each blend features a variety of stone types, cuts, colors, and patterns that come pre-blended, therefore all you have to do is remove it from the package and install it. This creates a unique appearance that looks great in any application.





Buckskin Blend™



Canyon Ridge Blend™



Cherokee Blend[™]



Copperhead Ashlar Blend™



Cottage Blend™



Hawk's Blend™



Coastal Blend™



BLENDS CONTINUED



Tuscany Blend™

Monte Vista Blend™

Napa Blend™



North River Blend™



Ocoee Blend™



Pigeon Forge Blend™





Presley Blend™



Rarity Blend[™]



Roxbury Blend[™]



Texas Lonestar Blend™





ACCESSORIES

We have the capability to customize anything you can think of—including hearthstones, mantels, corbels, curbing, water table sills, capping, trim stone, shelving, raw and finished slabs for countertops, and so much more. We also offer a wide variety of stone types and colors.

> Floating Shelves (Left) Custom Firepits (Inset)



Trim Stone



Architectural Fireplaces



Corbels



Watertable Sills



Flagstone Slab Roofing



Curbing



Outdoor Standalone Fireplace- in Ocoee Blend



INSTALLATION

It is always recommended to follow the instruction of an experienced mason and/ or contractor. The photo on the right is our personal recommendation, developed by masons and contractors, in order to achieve the best application with this real stone product

An installation guide can be downloaded from our website. www.realstoneveneersoftn.com



No stone ledge support needed

VENEERS


To the right is the physical difference in thin veneer versus full bed depth stone. Thin veneer ranges from 1.25" to 1.5" thick, while full bed depth stone ranges from 3" to 6" in thickness. If you are using full bed depth stone, you would not need to obtain any corner pieces. However if you are using thin veneer, the cornerstone is simply cut at a 90-degree angle to best fit around your corner.



Thin Veneer vs. Conventional




Cornerstone





APPLICATIONS



Clockwise from above: Stone outside area, Flagstone retaining wall, and Smokey Mountain Medium Ledge on the exterior of a home







Chapel Hill Blend Exterior



Shelving and Curbing



Water feature (above) and blend of Texas Gold, Cream, and White on a home exterior (left)



OUR OWNERS

Brian and Becky Moody opened Real Stone Veneers of Tennessee™ in 2007.

Brian entered the workforce at 18, and began gaining experience that would set him up to open a family business. In 2004, he began selling full bed depth stone from land he owned. After selling that business in 2007, he started focusing on veneers and opened RSV.

Since then the company has grown to be one of the largest thin veneer distributors in the Southeast. RSV now has 50+ employees and 100+ distributors, and is growing faster than was ever imagined. With sales in every state east of the Mississippi, RSV is consistently growing its footprint with some of the most respected dealer names in the industry.



Brian and Becky Moody



Packing Stones



Our Stoneyard



Processing Stones



Disclaimer:

Real Stone Veneers of Tennessee[™] is a natural stone product. We have taken every effort to produce a brochure that best represents our products. Please understand that printing and photographic techniques can alter the natural color of the stone. We recommend obtaining a stone sample before placing a final order.

START WITH STONE

Toll Free: (877) 658-0365 Local: (423) 658-0365 Fax: (423) 658-0366



START WITH STONE

Customer Service

Toll Free: (877) 658-0365 Local: (423) 658-0365 Fax: (423) 658-0366 Email: yard@rsvtn.com

Corporate Office

For delivery & shipping purposes Front Entrance: 25853 US Hwy 127 Dunlap, TN 37327 Back Entrance: 4510 Old State Hwy 28 Dunlap, TN 37327 Pickup hours from 7:30am – 3:00pm CST

For mailing purposes P.O. Box 1825 Dunlap, TN 37327



RealStoneVeneersofTN.com